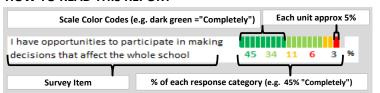
# **VON LINNE**

# MY VOICE, MY SCHOOL Parent/Guardian Survey 2017 Report

### **HOW TO READ THIS REPORT**



#### **MEASURE SCORES**

## Scores are calculated by aggregating the response items in that measure, giving more weight to those reponse items that are harder to agree with.

• Because schools are compared to other schools in the district, performance may be labeled "weak" despite having a majority of positive responses to individual items.

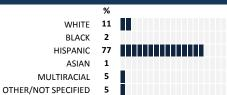


### **RESPONSE RATE**

## 36% My School's Response Rate

- Results not reported for schools with a response rate less than 30%.
- · Response rate estimated by dividing the school's April 2016 enrollment by total number of children parents report having at the school.

# **SURVEYED PARENT RACE**



### SCHOOL RECOMMENDATION

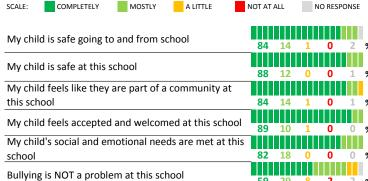
How likely are parents to recommend this school, on a scale of 1 to 10?

My School's Average Score

9.7

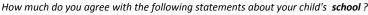
# **SCHOOL SAFETY**

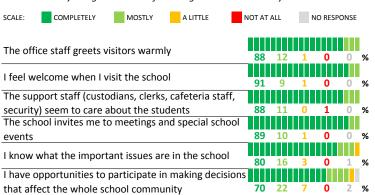
How much do you agree with the following statements about your child's school?



### SCHOOL COMMUNITY

My School's Score	99	VERY STRONG
-------------------	----	-------------





# **QUALITY OF FACILITIES**

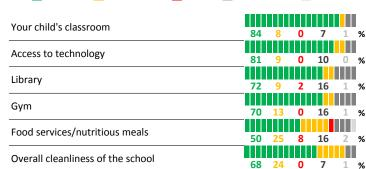
SCALE: EXCELLENT

	My School's Score	95	VERY STRONG
--	-------------------	----	-------------

DON'T KNOW/DNA NO RESPONSE

How would you rate the quality of the following facilities at your school? POOR

SATISFACTORY



# PARENT-TEACHER PARTNERSHIP

My School's Score	87	VERY STRONG
-------------------	----	-------------

How much do you agree with the following statements about your child's				
teacher?				
SCALE: COMPLETELY MOSTLY A LITTLE NOT AT ALL NO RESPONSE				
The teacher(s) respects me				
The teacher(s) does his or her best to help my child				
learn 87 13 0 0 0 %				
The teacher(s) always has my child's best interest in				
THIRD .				
I am comfortable sharing my concerns with this				
teacher(s) 86 13 1 0 0 %				
My child can learn a lot from this teacher(s)				
86 13 1 <b>U</b> 0 %				
My child will be more successful as an adult because	S			
of this teacher(s) 84 16 0 0 1 %				
The teacher(s) let me know what they are working	I			
on in class 80 16 3 0 1 %				
The teacher(s) contacts me personally to discuss my	_			
child (strengths, weaknesses) 76 20 2 1 1 %	, '			
The teacher(s) provides suggestions for how to	_			

# **ADDITIONAL ITEMS**

	SCALE: COMPLETELY	MOSTLY A LITTLE	NOT AT ALL	NO RESPONSE
,				
	I'm happy with my child's	s summer learning		
,	opportunities.	_	56 <b>22</b>	9 11 2 %
	I feel like grading practices in this school are fair			
,	ricer like grading practic	<b>76 23</b>	0 <b>1</b> 0 %	
	The children at this scho	ol respect the school staff		
•			78 20	0 0 2 %
	School ID - 610039	Network - ISP		

